A joint collaboration between Stark County Public Health Agencies:

Alliance City Health Department Massillon City Health Department Canton City Public Health Stark County Health Department

Stark County, Ohio

June 05, 2020 Epi Report

Background from www.cdc.gov: Coronavirus disease 2019 (COVID-19) is a respiratory illness that can spread from person to person. The virus that causes COVID-19 is a novel coronavirus that was first identified during an investigation into an outbreak in Wuhan, China.

A confirmed case or death is defined by meeting confirmatory laboratory evidence for COVID-19. A probable case or death is defined by i) meeting clinical criteria AND epidemiologic evidence with no confirmatory laboratory testing performed for COVID-19; or ii) meeting presumptive laboratory evidence AND either clinical criteria OR epidemiologic evidence; or iii) meeting vital records criteria with no confirmatory laboratory testing performed for COVID19.

All data contained is preliminary and is subject to change as more information is reported to Ohio Department of Health (ODH). Data presented in this document is based on data as of 06.05.2020 11:00am (for Stark County data) and/or 2:00pm (for Ohio data). Cases from previous days are likely to change as more information is entered. See page 8 for details on testing priorities.

Counts and rates are based on date of illness onset. If onset date is unknown, the earliest known date is utilized. Any rates based on counts less than 10 are considered unreliable and caution should be exercised when interpreting. Due to testing restrictions, data may be skewed. Report compiled by Canton City Public Health.

Data is sourced from: coronavirus.ohio.gov, ODH data warehouse, and census.gov. "These data were provided by the Ohio Department of Health. The Department specifically disclaims responsibility for any analyses, interpretations or conclusions."

For questions regarding this report, please contact:

Amanda Archer, MPH aarcher@cantonhealth.org

Jessica Boley, RD, LD jboley@cantonhealth.org

Avinash Joseph, MPH JosephA@starkhealth.org











Stark County Epi Situational Report - COVID-19 Table 1 as of: 06/05/2020 2:00PM

Next report scheduled: 06/08/2020

Cases Reported to Stark LHDs			
Data as of 06.05.2020 1200			
Positive/Confirmed	758		
Hospitalized	163	21.50%	
ICU Admissions	37	4.88%	
Deaths in Confirmed			
Cases	97	12.80%	
Probable Cases	50		
Deaths in Probable			
Cases	5		

Cases Reported to ODH*				
Data as of 06.05.2020 1400				
Positive/Confirmed	35096			
Hospitalized	6385	18.19%		
ICU Admissions	1632	4.65%		
Deaths in Confirmed				
Cases	2135	6.08%		
Probable Cases	2662			
Deaths in Probable				
Cases	220			

Descriptive Statistics for Stark County Confirmed Cases

Gender				
	Confirme	Confirmed Cases		
Male	325	42.9%	48	
Female	430	56.7%	49	
Unknown	3	0.4%	0	
Total	758		97	

Ethnicity				
	Hispanic	Non-Hisp	Unknown	
Count	65	525	168	
%	9%	69%	22%	

Race					
			Asian/Pacific		
	White	Black	Islander	Other	Unknown
Count	518	70	11	78	81
%	68%	9%	1%	10%	11%

Illness Information for Stark County Confirmed Cases-Cumulative Counts

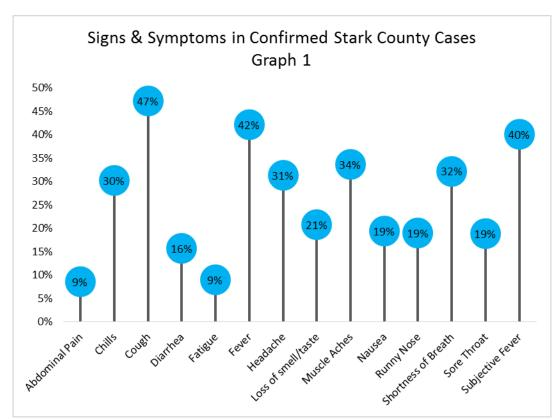
Hospitalized			
Yes	163	22%	
No	590	78%	
Unknown	5	1%	

If hospitalized, in ICU?		
Yes	37	23%
No	126	77%

Pre-existing Conditions			
Yes	457	60%	
No	301	40%	

Discharged from Hospital			
ICU	29		
Other	69		
Some cases may be discharged due			

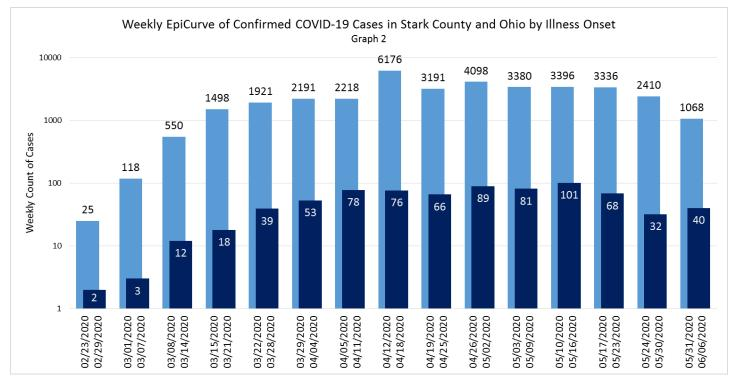
to death.



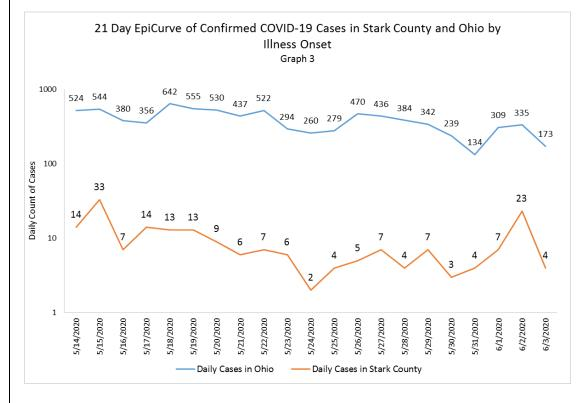
Graph 1 shows the incidence of signs and symptoms reported in confirmed cases of COVID-19 in Stark County. Two symptoms that are similar are subjective fever where in a patient felt feverish and fever in which is defined as a fever of >100.4F (38C). Additional symptoms may be added in the future as prevalence increases.

Signs/Symptoms Reported by Cases				
Table 2				
	No/			
	Yes	Unknown	% Yes	
Abdominal Pain	65	693	8.6%	
Chills	229	529	30.2%	
Cough	358	400	47.2%	
Diarrhea	119	639	15.7%	
Fatigue	68	690	9.0%	
Fever	319	439	42.1%	
Headache	237	521	31.3%	
Loss of smell/taste	157	601	20.7%	
Muscle Aches	255	503	33.6%	
Nausea	147	611	19.4%	
Runny Nose	144	614	19.0%	
Shortness of Breath	244	514	32.2%	
Sore Throat	143	615	18.9%	
Subjective Fever	304	454	40.1%	

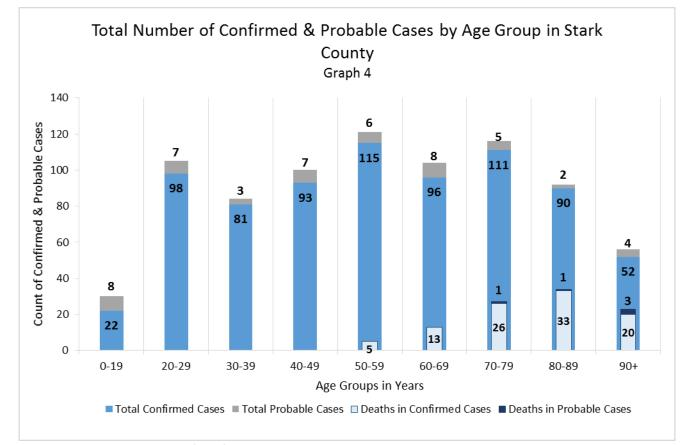
Table 2 is a count of known symptoms and number of cases in which those symptoms appear. Due to missing information, totals may not equal the total count of cases. Symptoms are listed in alphabetical order.



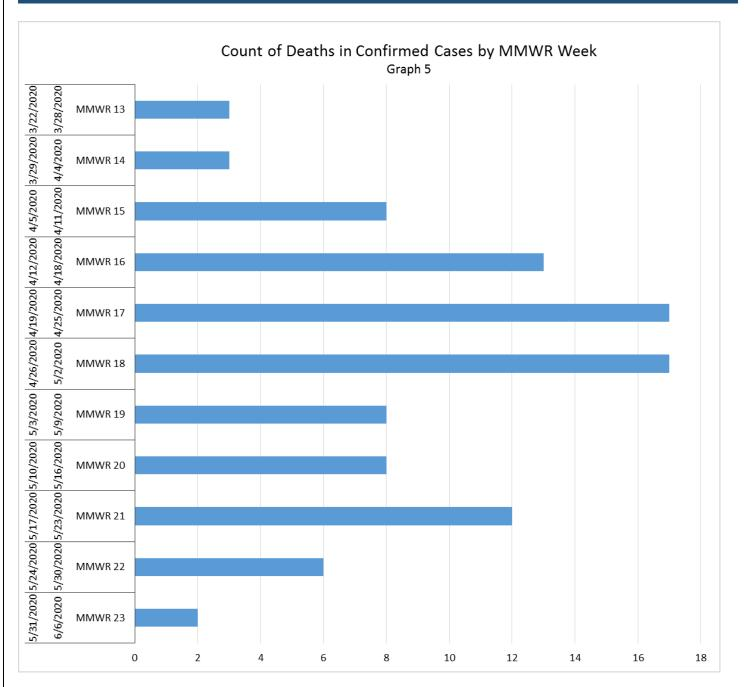
Graph 2 shows the EpiCurve which displays the total number of laboratory-confirmed cases per week, based on the illness onset date for Stark County and Ohio. If the illness onset date is not available, the earliest known date is utilized, which could include the date the specimen was collected, the date of the test results or the date reported to the local health department. Counts will change as additional information is collected. Totals may not equal the totals on Table 1 depending on when data was accessed. Stark County's first confirmed case reported an illness onset date of 2/25/2020, while Ohio had cases prior to 2/25/2020, those are not included. This data is as of 11:00am on 6/5/2020.



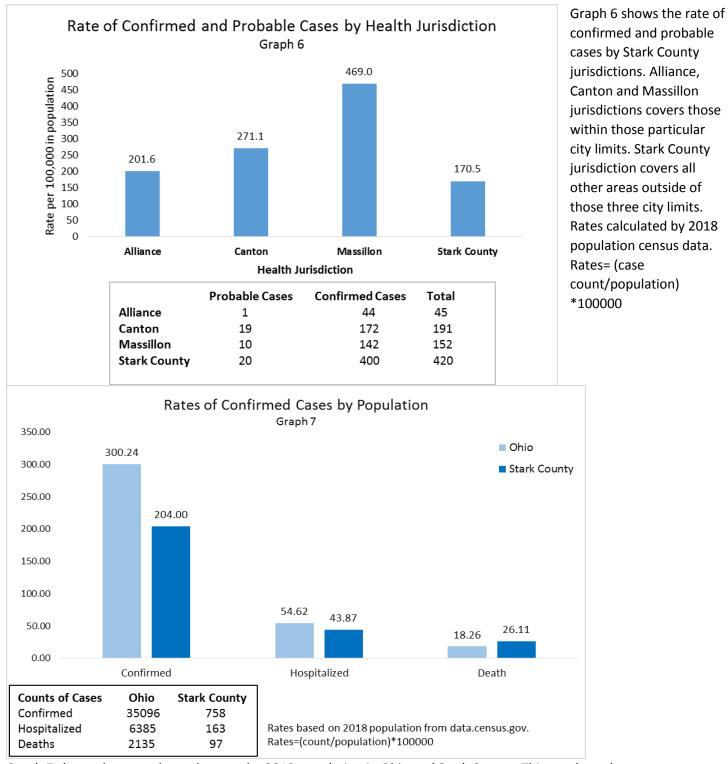
In addition to the weekly curve, we are adding a daily EpiCurve, Graph 3, back in to show the past 21 days. Stark County saw an increase in confirmed cases on 6/2/2020 due to a coordinated testing event for an at risk population.



Graph 4 shows the total number of confirmed and probable cases and deaths in those cases by age group. As the number of cases have increased, we are now able to align with the age grouping reported at the state level. Age groups may be broken down further as new cases emerge. Deaths counted are based on both laboratory-confirmed cases and probable cases.

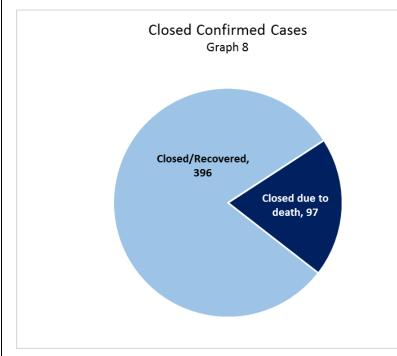


Graph 5 is a breakdown of death counts in laboratory-confirmed cases by MMWR (Morbidity and Mortality Weekly Report) week in which the death occurred. MMWR 23 includes only deaths documented as of 11:00am on 06/05/2020.



Graph 7 shows the rates dependent on the 2018 population in Ohio and Stark County. This graph works to compare cases in different populations by normalizing the cases per 100,000 persons.

- Ohio's rate of laboratory confirmed cases is 1.5x higher than those in Stark County.
- Ohio's rate of laboratory confirmed cases who require hospitalization is 1.2x higher than Stark County's rate.
- Stark County's rate of death due to COVID-19 complications is 1.4x higher than Ohio's rate.



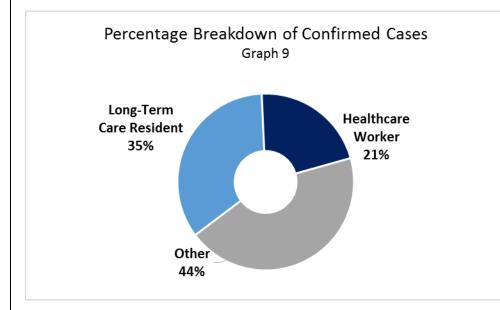
Graph 8 is the counts of cases closed, either due to closed/recovered or closed due to death. Stark County has a total of 493 cases closed of which 97 (20%) are due to death.

Cases can be closed for the following reasons:

- The person passed away.
- Symptoms have resolved in that case.

• The person is no longer being followed by the local health department.

As we are seeing more of a focus on health care workers and long-term care facilities, we are offering some additional information.



Graph 9* shows a breakdown of categories in confirmed cases. Healthcare workers account for 21% of the confirmed cases while longterm care residents account for 35% of confirmed cases. The remaining 44% do not belong in either of those categories. The percentages are based off of those that were affirmatively indicated to be either a healthcare worker or long-term care resident.

For more information on long-term care facilities including breakdown by facility and by resident/staff, please visit: <u>https://coronavirus.ohio.gov/wps/portal/gov/covid-19/dashboards/long-term-care-facilities/cases</u> <u>https://coronavirus.ohio.gov/wps/portal/gov/covid-19/dashboards/long-term-care-facilities/mortality</u>

*Due to priority testing guidelines both long-term care residents and healthcare workers, are in Priority groups 1, & 2 for testing. Priority categories are listed starting on page 8 of this report. This may cause numbers for those groups to be skewed.

On May 4, 2020, the Ohio Department of Health (ODH) updated COVID-19 testing guidance. This guidance applies to all COVID-19 testing in the State of Ohio.

The Centers for Disease Control and Prevention (CDC) has established priority groups for testing. Ohio has modified these groups to meet the specific needs of our state in light of changes in testing availability and evolving knowledge of COVID-19 and its impact on Ohioans. The state continues to emphasize testing of patients who are most severely ill, patients who are moderately ill with a high risk of complications — such as those who are elderly and those with serious medical issues — and individuals who are critical to providing care and service to those who are ill. Expanded test availability will allow individuals in lower risk tiers to be tested and help to further contain and respond to COVID-19 in Ohio. COVID-19 Hospital Preparedness Zones/Regions and community-based coalitions will work together to ensure equitable implementation of effective testing strategies that align with Ohio's cohesive statewide plan.

Testing is only one component of Ohio's response to COVID-19. The role of testing is to quickly identify individuals infected with COVID-19, promptly isolate them, and trace and quarantine any contacts to minimize spread of the virus to others. Testing does not change treatment in any way, nor does it replace comprehensive infection control and prevention activities.

Testing must be first available to individuals described in Priorities 1, 2, and 3. At a later date yet to be determined, Priorities 4 and 5 will be implemented. Further priorities may be added in the future. The purpose of this prioritization is to assure access to testing for the most ill and vulnerable Ohioans and those who care for them in order to limit the risk of spread in congregate living environments and communities. The prioritization also recognizes the appropriate use and preservation of personal protection equipment (PPE) across all health care and community settings to ensure safety.

Priority 1 is to ensure optimal and safe care for all hospitalized patients, lessen the risk of hospital-acquired infections, and ensure staff safety. Individuals in Priority 1 testing include:

- Hospitalized patients with symptoms.
- Healthcare personnel with symptoms. This includes behavioral health providers, home health workers, nursing facility and assisted living employees, emergency medical technicians (EMTs), housekeepers and others who work in healthcare and congregate living settings.

Priority 2 is to ensure that people at highest risk of complications from COVID-19 and those who provide essential public services are rapidly identified and appropriately prioritized in accordance with the CDC's April 30 guidance for testing in nursing homes. Individuals in Priority 2 testing include:

- Residents of long-term care facilities and other congregate living settings who are symptomatic.
- Residents and staff of long-term care facilities and congregate living settings who are asymptomatic with known exposure to COVID-19 in the context of an outbreak (e.g., two or more cases in the same area, wing or building). The purpose of testing individuals who are exposed and asymptomatic is to facilitate more specific isolation and quarantine within the congregate living setting to reduce the risk of virus transmission to other residents3. In these cases, the extent of testing will be determined by the local health department in consultation with the facility medical director or other clinical leadership.
- Patients 65 years of age and older with symptoms.
- Patients with underlying conditions with symptoms.
 - Consideration should be given for testing racial and ethnic minorities with underlying illness, as they are at increased risk for COVID-19 and more severe illness.
- First responders, public health workers, and critical infrastructure workers with symptoms.
- Other individuals or groups designated by public health authorities to evaluate and manage community outbreaks, including those within workplaces and other large gatherings.

Priority 3 is to test individuals with and without symptoms to implement health care services across all health care settings, as outlined in the Stay Safe Ohio Order and Governor DeWine's Responsible RestartOhio Guide for Health Care. The purpose of Priority 3 testing is to minimize risk of post-procedure complications and transmission of COVID-19. Individuals in Priority 3 testing include:

- Individuals receiving essential surgeries and procedures, including those that were reassessed after a delay, as outlined in Responsible RestartOhio for Health Care Step 1.
- Individuals receiving all other medically necessary procedures that do not require an overnight stay or an inpatient hospital admission, as outlined in Responsible RestartOhio for Health Care Step 2, which became effective on May 1, 2020.
- Providers/facilities should develop policies to define the necessity for testing based on procedural and individual patient risk factors. Zone/region leaders may be consulted for alignment with best practices.

Priority 4: Individuals in the community to decrease community spread, including individuals with symptoms who do not meet any of the above categories.

Priority 5: Asymptomatic individuals not mentioned above.